

F-TONE GROUP 集团旗下

# F-tone Networks up to 10.3Gbps 10km SFP+ Optical Transceiver FTCS-131X-10DXX

#### **Features**

- ♦ Supports rate up to 10.3 Gb/s bit rates
- ◆ 1G/2G/4G/8G/10G Fiber Channel applications.
- ♦ Optical interface compliant to IEEE 802.3ae
- Electrical interface compliant to SFF-8431
- ♦ Hot Pluggable
- ♦ 1310nm DFB transmitter, PIN photo-detector
- Low power consumption
- Applicable for 10km SMF connection
- All-metal housing for superior EMI performance
- Advanced firmware allow customer system encryption information to be stored in transceiver





- ◆ For the CPRI application, the rates are 6.144Gb/s, 3.072 Gb/s, 2.4576 Gb/s, 1.2288 Gb/s, 0.6144 Gb/s.
- ♦ RoHS6 compliant (lead free)
- Y
- Operating case temperature:

Standard: 0 to +70°C Industrial: -40 to +85°C

### **Applications**

- ♦ 10GBASE-LR at 10.3125Gbps
- Other optical links
- ◆ For the OBSAI application, the rates are 6.144Gb/s, 3.072 Gb/s, 1.536 Gb/s and 0.768 Gb/s.
- ♦ For the CPRI application, the rates are 6.144Gb/s, 3.072 Gb/s, 2.4576 Gb/s, 1.2288 Gb/s, 0.6144 Gb/s.

#### **Product description**

This 1310 nm DFB 10Gbps SFP+ transceiver is designed to transmit and receive optical data over single mode optical fiber for link length 10km.

The SFP+ 10km module electrical interface is compliant to SFI electrical specifications. The transmitter input and receiver output impedance is 100 Ohms differential. Data lines are internally AC coupled. The module provides differential termination and reduce differential to common mode



Tel:+86-28-85255257-812 Fax:+86-28-85977702 Add: No.3, Run Xin Incubation Park, High-tech District, Chengdu, Sichuan, China

Web:http://www.f-tone.com Email:sales@f-tone.com

V 3.03



### F-TONE GROUP 集团旗下

conversion for quality signal termination and low EMI. SFI typically operates over 200 mm of improved FR4 material or up to about 150mmof standard FR4 with one connector.

### **Absolute maximum rating**

These values represent the damage threshold of the module. Stress in excess of any of the individual Absolute Maximum Ratings can cause immediate catastrophic damage to the module even if all other

parameters are within Recommended Operating Conditions.

Parameters	Symbol	Min.	Max.	Unit
Power Supply Voltage	Vcc	0	+3.6	V
Storage Temperature	Tc	-40	+85	°C
Operating Case Temperature	Тс	0	+70	°C
Relative Humidity	RH	5	95	%
RX Input Average Power	Pmax	-	0	dBm

### Recommended operating environment

Recommended Operating Environment specifies parameters for which the electrical and optical characteristics hold unless otherwise noted.

Parameter	Symbol	Min.	Typical	Max	Unit
Power Supply Voltage	Vcc	3.135	3.300	3.465	V
Operating Case Temperature	T <sub>C</sub>	0	25	70	°C

Low Speed Characteristics

Parameter	Symbol	Min.	Typical	Max	Unit
Power Consumption				1	W
TV Fault DV LOS	VOL	0		0.4	V
TX_Fault,RX_LOS	VOH	Host_Vcc-0.5		Host_Vcc+0.3	V
TV DIG	VIL	-0.3		0.8	V
TX_DIS	VIH	2.0		VCCT+0.3	V
RS0,RS1	VIL	-0.3		0.8	V
K30,K31	VIH	2.0		VCCT+0.3	V

Tel:+86-28-85255257-812 Fax:+86-28-85977702 Add: No.3, Run Xin Incubation Park, High-tech District, Chengdu, Sichuan, China Web: http://www.f-tone.com Email: sales@f-tone.com



### F-TONE GROUP 集团旗下

### **Optical characteristics**

The following optical characteristics are defined over the Recommended Operating Environment unless otherwise specified.

niess otherwise specified.			
	Unit	Values	
Operating Reach	m	10K	
Transmit			
Center wavelength (range)	nm	1260 -1355	
Side Mode Suppression Ratio (min)	dB	30	
Launched power			
– maximum	dBm	+0.5	
– minimum	dBm	-8.2 Notes1	
- OMA	dBm	-5.2	
- OMA-TDP (min)	dBm	-6.2	
Transmitter and dispersion penalty	dB	0 Notes4	
Average launch power of OFF transmitter (max)	dBm	-30	
Extinction ratio (min)	dB	3.5 Notes2	
RIN12 OMA (max)	dB/Hz	-128	
Optical Return Loss Tolerance (min)	dB	12	
Receiver			
Center wavelength (range)	nm	1260-1355	
Receive overload (max) in average power <sup>1</sup>	dBm	0.5	
Receive sensitivity (min) in average power <sup>1</sup>	dBm	-14.4 Notes3	
Receiver sensitivity (max) in OMA (footnote 2)	dBm	-12.6 Notes3	
Receiver Reflectance (max)	dB	-12	
Stressed receiver sensitivity (max) in OMA <sup>2</sup>	dBm	-10.3	
Vertical eye closure penalty (min) <sup>3</sup>	dB	2.2	
Stressed eye jitter (min) <sup>2</sup>	Ulp-p	0.7	
Receive electrical 3dB upper cutoff frequency (max)	GHz	12.3	
Receiver power (damage, Max)	dBm	1.5	

#### Notes:

- 1. The optical power is launched into SMF
- 2. Measured with a PRBS 2<sup>31</sup>-1 test pattern@10.3125Gbps
- 3. Measured with a PRBS 2<sup>31</sup>-1 test pattern@10.3125Gbps BER≤10<sup>-12</sup>
- 4. In G.652 and G.655(NDSF)

#### **Electrical characteristics**

The following electrical characteristics are defined over the Recommended Operating Environment

Tel:+86-28-85255257-812 Fax:+86-28-85977702 Add: No.3, Run Xin Incubation Park, High-tech District, Chengdu, Sichuan, China Web: http://www.f-tone.com Email: sales@f-tone.com



### F-TONE GROUP 集团旗下

unless otherwise specified.

Parameter	Symbol	Min.	Typical	Max	Unit	Notes
Data Rate		1.250	10.3125	-	Gbps	
Power Consumption		-		1000	mW	
		Transmitt	er			
Single Ended Output Voltage Tolerance		-0.3	-	4.0	V	
C common mode voltage tolerance		15	-	-	mV	
Tx Input Diff Voltage	VI	400		1600	mV	
Tx Fault	VoL	-0.3		0.4	V	At 0.7mA
Data Dependent Input Jitter	DDJ			0.10	UI	
Data Input Total Jitter	TJ			0.28	UI	
		Receive	r			
Single Ended Output Voltage Tolerance		-0.3	-	4.0	V	
Rx Output Diff Voltage	Vo	300		850	mV	
Rx Output Rise and Fall Time	Tr/Tf	30			ps	20% to 80%
Total Jitter	TJ			0.70	UI	
Deterministic Jitter	DJ			0.42	UI	

Tel:+86-28-85255257-812 Fax:+86-28-85977702 Add: No.3, Run Xin Incubation Park, High-tech District, Chengdu, Sichuan, China Web: http://www.f-tone.com Email:sales@f-tone.com





F-TONE GROUP 集团旗下

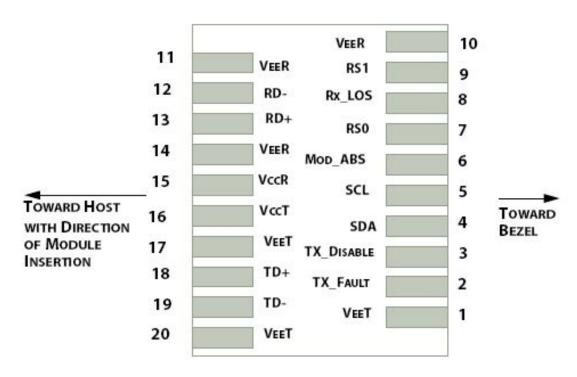
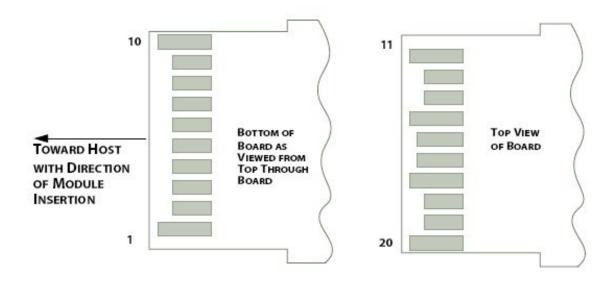


Figure 1: Interface to Host PCB



**Figure 2: Module Contact Assignment** 

#### Pin definition

Tel:+86-28-85255257-812 Fax:+86-28-85977702 Add:No.3,Run Xin Incubation Park,High-tech District,Chengdu,Sichuan,China Web:http://www.f-tone.com Email:sales@f-tone.com

Page 5 /9



### F-TONE GROUP 集团旗下

Pin	Symbol	Name/Description
1	VEET [1]	Transmitter Ground
2	Tx_FAULT [2]	Transmitter Fault
3	Tx_DIS [3]	Transmitter Disable. Laser output disabled on high or open
4	SDA [2]	2-wire Serial Interface Data Line
5	SCL [2]	2-wire Serial Interface Clock Line
6	MOD_ABS [4]	Module Absent. Grounded within the module
7	RS0 [5]	Rate Select 0
8	RX_LOS [2]	Loss of Signal indication. Logic 0 indicates normal operation
9	RS1 [5]	Rate Select 1
10	VEER [1]	Receiver Ground
11	VEER [1]	Receiver Ground
12	RD-	Receiver Inverted DATA out. AC Coupled
13	RD+	Receiver DATA out. AC Coupled
14	VEER [1]	Receiver Ground
15	VCCR	Receiver Power Supply
16	VCCT	Transmitter Power Supply
17	VEET [1]	Transmitter Ground
18	TD+	Transmitter DATA in. AC Coupled
19	TD-	Transmitter Inverted DATA in. AC Coupled
20	VEET [1]	Transmitter Ground

#### Notes:

- [1] Module circuit ground is isolated from module chassis ground within the module.
- [2].should be pulled up with 4.7k 10k ohms on host board to a voltage between 3.15Vand 3.6V. [3]Tx\_Disable is an input contact with a 4.7 k $\Omega$  to 10 k $\Omega$  pullup to VccT inside the module.
- [4]Mod\_ABS is connected to VeeT or VeeR in the SFP+ module. The host may pull this contact up to Vcc\_Host with a resistor in the range 4.7 k $\Omega$  to10 k $\Omega$ .Mod ABS is asserted "High" when the SFP+ module is physically absent from a host
- [5] RS0 and RS1 are module inputs and are pulled low to VeeT with > 30 k $\Omega$  resistors in the module.

Tel:+86-28-85255257-812 Fax:+86-28-85977702 Add: No.3, Run Xin Incubation Park, High-tech District, Chengdu, Sichuan, China Web:http://www.f-tone.com Email:sales@f-tone.com





F-TONE GROUP 集团旗下

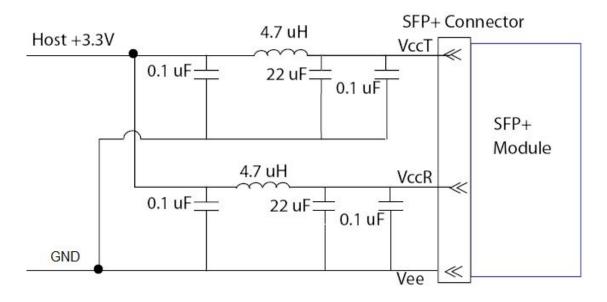


Figure 3. Host Board Power Supply Filters Circuit

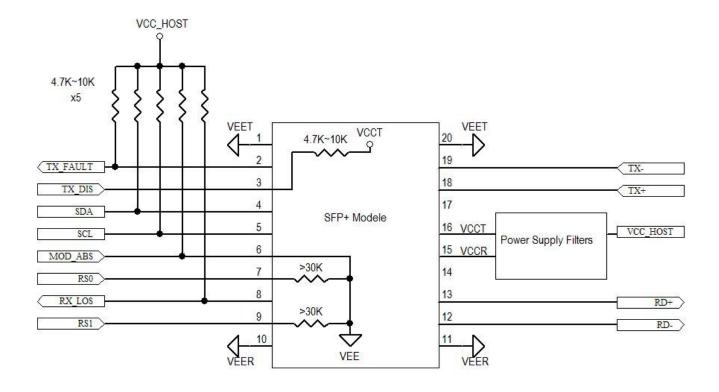


Figure 4. Host-Module Interface

Tel:+86-28-85255257-812 Fax:+86-28-85977702 Add: No.3, Run Xin Incubation Park, High-tech District, Chengdu, Sichuan, China Web: http://www.f-tone.com Email:sales@f-tone.com



F-TONE GROUP 集团旗下

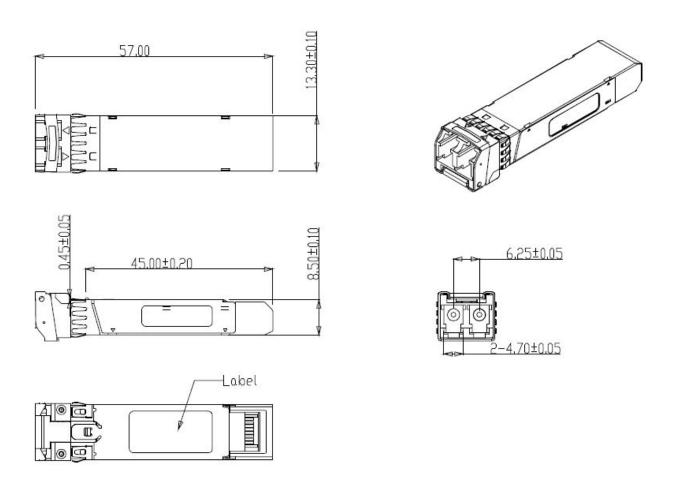


Figure 5. Mechanical Specifications

**Regulatory Compliance**F-tone Networks SFP+ transceiver is designed to be Class I Laser safety compliant and is certified per the following standards:

Feature	Agency	Standard
Laser Safety	FDA	CDRH 21 CFR 1040 annd Laser Notice No. 50
Product Safety	UL	UL and CUL EN60950-2:2007
Environmental protection	SGS	RoHS Directive 2002/95/EC
EMC	WALTEK	EN 55022:2006+A1:2007 EN 55024:1998+A1+A2:2003

Tel:+86-28-85255257-812 Fax:+86-28-85977702

Add: No.3, Run Xin Incubation Park, High-tech District, Chengdu, Sichuan, China

Web:http://www.f-tone.com Email:sales@f-tone.com



### F-TONE GROUP 集团旗下

Ordering information

Part Number	Product Description
FTCS-131X-10D	1310nm, up to 10.3Gbps, SFP+ 10km, 0°C ~ +70°C
FTCS-131X-10DI	1310nm, up to 10.3Gbps, SFP+ 10km, -40 to +85°C

#### References

- "Specifications for Enhanced Small Form Factor Pluggable Module SFP+", SFF-8431, Rev 4.1, July 6, 2009.
- 2. "Improved Pluggable Formfactor", SFF-8432, Rev 4.2, Apr 18, 2007
- 3. IEEE802.3ae 2002
- 4. "Diagnostic Monitoring Interface for Optical Transceivers" SFF-8472, Rev 10.3, Dec 1,2007

### **Important Notice**

Performance figures, data and any illustrative material provided in this data sheet are typical and must be specifically confirmed in writing by F-tone Networks before they become applicable to any particular order or contract. In accordance with the F-tone Networks policy of continuous improvement specifications may change without notice.

The publication of information in this data sheet does not imply freedom from patent or other protective rights of F-tone Networks or others. Further details are available from any F-tone Networks sales representative.

Tel:+86-28-85255257-812 Fax:+86-28-85977702 Add: No.3, Run Xin Incubation Park, High-tech District, Chengdu, Sichuan, China Web: http://www.f-tone.com Email: sales@f-tone.com